

Date: 9/1/2021

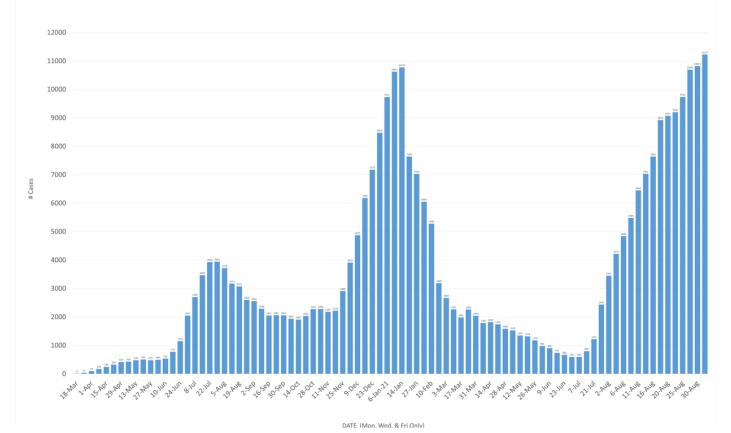
MONTGOMERY COUNTY COVID-19 UPDATE

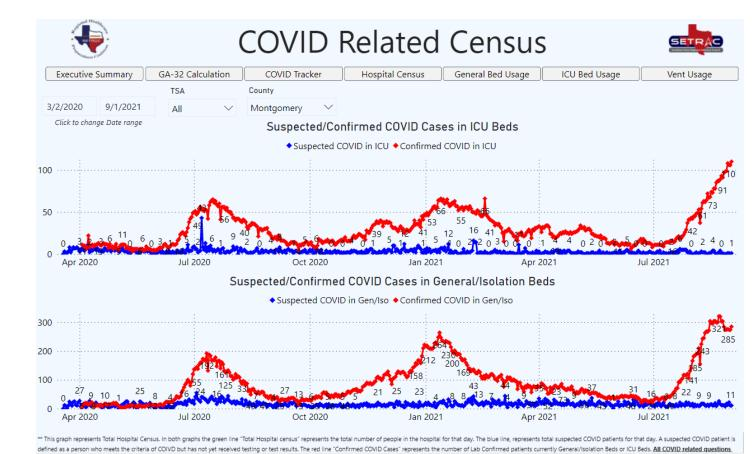
MONTGOMERY COUNTY – Montgomery County Public Health District, in conjunction with the Montgomery County Office of Homeland Security and Emergency Management, can sadly confirm a record-breaking day related to COVID-19 in Montgomery County.

Today, MCPHD marked:

- 1.) A new all-time high of active COVID-19 cases.
- 2.) A new all-time high of ICU patients with COVID-19.
- 3.) A new all-time high of COVID-19 cases in children (ages 0-11).

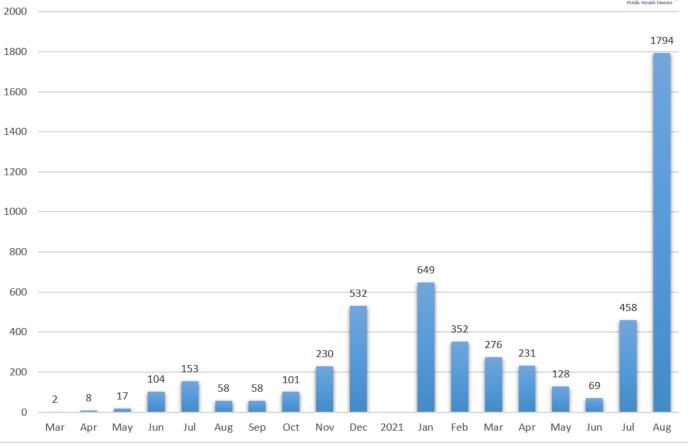







COVID CASES IN CHILDREN 0-11 Years of Age





Have you been vaccinated for COVID-19? We strongly recommend it. Even if you contract COVID-19 after vaccination, the chances of severe illness, hospitalization and death are low. Just 53 percent of eligible Montgomery County residents are vaccinated. Need to find a vaccine? Click here for additional vaccine sites: https://www.vaccines.gov/.



COVID-19 VACCINATIONS

Fully Vaccinated: 264,495 Total Population 12+: 503,062 Vaccination Rate: 52.58%

SOURCE: TX DSHS

Today, we can confirm two additional deaths related to COVID-19.

- A man in his 60s, from The Woodlands, died in the hospital. He had co-morbidities in addition to testing positive for COVID-19. He was not vaccinated.
- A man in his 80s, from Montgomery, died in the hospital. He had co-morbidities in addition to testing positive for COVID-19. He was fully vaccinated.

We can also confirm:

- TOTAL cases of COVID-19 increased by 1,100 to 73,736 since Monday's (8/30) report.
 - Of the 1,100 new cases, 206 are under the age of 12 and not eligible for vaccination.
- ACTIVE cases of COVID-19 increased by 406 to 11,227 since Monday's (8/30) report. This
 is an all-time high.
 - Today, we accounted for 639 additional inactive cases who we have been unable to contact for 30 days or more.
- 345 county residents are known, as a result of contact investigations, to be in the hospital. Contact investigations have not been initiated on all reported cases.
- 31,912 people have clinically recovered.

The Testing Positivity Rate for Montgomery County remains at 21%, down from 22% last Wednesday (8/25).

Source: UT Health, School of Public Health

*These numbers include PCR and rapid antigen testing. We do not include antibody testing.



COVID-19 UPDATE

Public Health

Active Cases: 11,227

September 1, 2021 Residents of Montgomery Co., TX

* Reinfection is defined by DSHS as 2 positive PCR tests at least 90 days apart, with no consecutive tests in between.

Reinfected: 27*

Hospitalized: 345

Recovered: 31,912

Deaths: 374

Total: 73,736

KEY CHANGES

(vs. 8/30/2021)

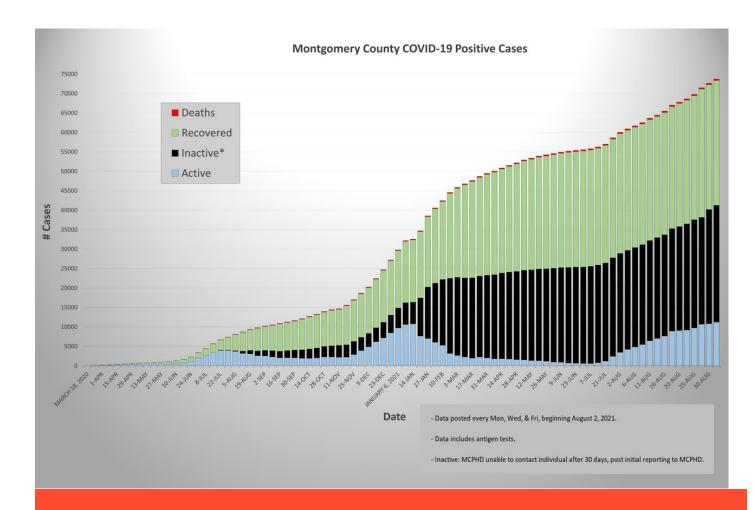
Active cases + 406

Hospitalizations + 3

Recoveries + 53

Deaths + 2

Total cases + 1,100





COVID-19 UPDATE

PATIENTS HOSPITALIZED IN MONTGOMERY COUNTY

Updated Sept. 1, 2021 Numbers reflect county and non-county residents.

*Data represented in this graph is provided by SETRAC, as reported by hospitals in Montgomery County, Texas only. Only confirmed COVID-19 patients are included, regardless of residence. For more info: setrac.org. Total Hospitalized: 395

(+11)

ICU: 110

General/Isolation: 285

SETRAC data for regional hospitalizations can be found here: https://bit.ly/3jwhdiV.

Looking for a downloadable case list? The COVID-19 dashboard for Montgomery County can be found here: https://coronavirus-response-moco.hub.arcgis.com/.

Have a question about COVID-19? You can reach the Montgomery County COVID-19 Call Center at 936-523-3916. It is open Monday-Thursday from 8:00am-4:30pm and Friday 8:00am-4:00pm.

Do your part to slow the spread of COVID-19. The best way to protect yourself and those around you is to be vaccinated. You should also:

- Avoid groups of people.
- Practice social distancing.
- Wear a mask in public (over your nose and mouth) or with others who live outside your household. Never share a mask with others.
- Wash your hands or use hand sanitizer frequently.
- Disinfect surfaces in your car and around your home.